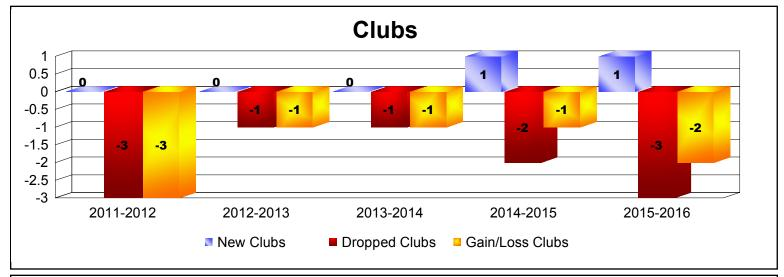
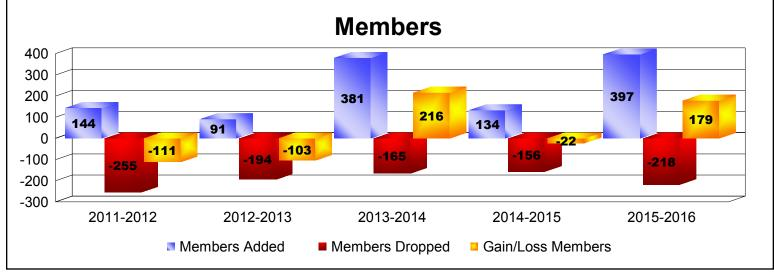
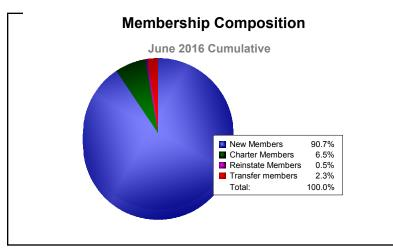
District 333 B

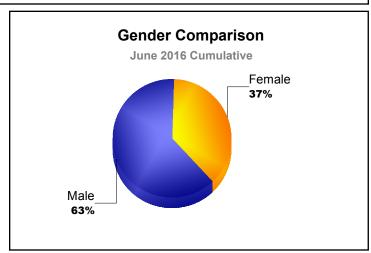
As of June 2016 Cumulative

Year	New Clubs	Dropped Clubs	Gain/ Loss Clubs	New Members	Charter Members	Reinstate Members	Transfer Members	Total Member Added	Total Members Dropped	Gain/ Loss Members
2011-2012	0	-3	-3	136	0	1	7	144	-255	-111
2012-2013	0	-1	-1	87	0	2	2	91	-194	-103
2013-2014	0	-1	-1	364	0	17	0	381	-165	216
2014-2015	1	-2	-1	112	20	1	1	134	-156	-22
2015-2016	1	-3	-2	360	26	2	9	397	-218	179
Average	0	-2	-2	212	9	5	4	229	-198	32









MBR0065 Page 1 of 1 9/15/2016 10:43:48AM